



🗱 eurofins Report No. G08290C

# **Test Report**

**BASWA** acoustic

**Product Emissions Test** (AgBB/DIBt Test Protocol)

## **BASWAphon Fine**

August 2011

Client: **BASWA** acoustic

> Marmorweg 10 CH-6283 Baldegg Switzerland

Date: 3 August 2011

**Testing Laboratory:** Eurofins Product Testing A/S

Smedeskovvej 38, DK-8464 Galten

Thomas Neuhaus

Head of product emission test centre

Martin Møller Pedersen

M.Sc. (Pharm)

The results are only valid for the tested sample(s).

This report may only be copied or reprinted in its entity, parts of it only with a written acceptance by Eurofins Product Testing A/S.

🗱 eurofins





## **Table of Contents**

1	Description of the Applied Testing Method	3
1.1	Test Specimen	3
1.2	Test Chamber	3
1.3	Sampling, Desorption, Analyses	3
1.4	Uncertainty of the test method	5
2	Results	6
2.1	Emissions Test after 3 Days	6
2.2	Emissions Test after 28 Days	7
3	Interpretation of the Results	8
Apper	ndices	
Apper	ndix 1: Chromatogram VOC after 3 days	9
Apper	ndix 2: Chromatogram VOC after 28 days	9

# Introduction

On 11 May 2011 Eurofins Product Testing A/S received a sample of insulation named

### **BASWAphon Fine**

for emissions testing in accordance with the AgBB/DIBt method. The sample was clearly labelled, properly packaged and not damaged. Testing was carried out in the laboratories of Eurofins Product Testing A/S. Before starting the testing procedure on 31 May 2011 the sample had been stored unopened at room temperature.

eurofins





#### 1 **Description of the Applied Testing Method**

The applied testing method complies with the test method as defined by AgBB (version May 2010), in its interpretation by DIBt in its version by October 2008. Any necessary deviations are pointed out in this report. The test method is based on the published methods: ISO 16000-3, ISO 16000-6, 16000-9, 16000-11. The internal method numbers are: 9810; 9811, 9812, 2808, 8400.

#### 1.1 **Test Specimen**

A sample was sent by the client to the laboratory of Eurofins Product Testing A/S in an airtight package. The package was opened and a test specimen was cut out. Edges and back were covered with aluminium foil. The test specimen was transferred into a test chamber immediately (internal method no.: 9810).

#### 1.2 **Test Chamber**

The test chamber was made of stainless steel and had a volume of 119 litres. The air clean-up was realised in multiple steps. Before loading the chamber a blank check of the empty chamber was performed. The operation parameters were 23 °C, 50 % relative air humidity (in the supply air) with an air exchange rate of ½ per hour. The loading of the test chamber was 0.4 m<sup>2</sup> test specimen per m<sup>3</sup> air volume (internal method 9811).

#### 1.3 Sampling, Desorption, Analyses

### 1.3.1 Testing for Carcinogens after 3 and 28 Days

The presence of carcinogens (EU Categories C1 and C2, as read from the latest publication on the homepage of German BGIA Institute) was tested by drawing air samples from the chamber outlet through Tenax TA tubes (main tube and backup tube). Analyses were done by thermal desorption (Perkin Elmer) and gas chromatography / mass spectroscopy (30 m column, 0.25 mm ID, 0.25 µm HP-1 film, Agilent) (internal methods no.: 9812 / 2808). The absence of a listed carcinogen was stated if the specific combination of fragment ions was lacking at the specific retention time in the chromatogram. Otherwise it was checked whether the required detection limit (1 µg/m³) was exceeded. In this case the identity was finally checked by comparing full scan sample mass spectra with full scan standard mass spectra.

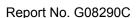
This test covered only substances that can be adsorbed on Tenax TA and that can be thermally desorbed. If other emissions occurred, then these could not be monitored (or with limited reliability only).

### 1.3.2 VOC Emissions Testing after 3 and 28 Days

The emissions of organic compounds were tested by drawing air samples from the chamber outlet through Tenax TA tubes (main tube and backup tube). Analyses were done by thermal desorption (Perkin Elmer) and gas chromatography / mass spectroscopy (30 m column, 0.25 mm ID, 0.25 um HP-1 film, Agilent) (internal methods no.: 9812 / 2808).

All single substances that are listed with a NIK value in the latest AgBB publication were identified if the toluene equivalent in the Total Ion Chromatogram (TIC) exceeded 5 µg/m<sup>3</sup>. Quantification was done with the respective response factor and the TIC signal, or in case of overlapping peaks by calculating with fragment ions. All other single substances, as well as all non-identified substances, were quantified as toluene equivalent if giving more than 5 µg/m<sup>3</sup>.

The results are only valid for the tested sample(s).



eurofins





The results of the individual substances were calculated in three groups depending on their appearance in a gas chromatogram when analysing with a non-polar column (HP-1):

- Volatile organic compounds VOC: All substances appearing between these limits.
- Semi-volatile organic compounds SVOC: All substances appearing after n-hexadecane (n-C<sub>16</sub>).
- Very volatile organic compounds VVOC: All substances appearing before n-hexane (n-C<sub>6</sub>).

Calculation of the TVOC (Total Volatile Organic Compounds) was done as defined by AqBB/DIBt test method by addition of the results of all individual substances in the retention time interval C<sub>6</sub>-C<sub>16</sub>. Furthermore the TVOC was calculated as the toluene equivalent of all substances between C6 and C16, as defined in ISO 16000-6.

Calculation of the TSVOC (Total Semi-Volatile Organic Compounds) was done by addition of the results of all substances between C<sub>16</sub> and C<sub>22</sub> as toluene equivalent, as defined in ISO 16000-6.

Calculation of the TVVOC (Total Very Volatile Organic Compounds) was done by addition of the results of all substances appearing before C<sub>6</sub> as toluene equivalent, as defined in ISO 16000-6.

This test covered only substances that can be adsorbed on Tenax TA and that can be thermally desorbed. If other emissions occurred then these could not be monitored (or with limited reliability only).

### 1.3.3 Calculation of R Values after 3 and 28 Days with the German NIK List

The concentrations of all substances in the interval between n-C<sub>6</sub> and n-C<sub>16</sub> with more than 5 µg/m³ were divided by their respective NIK value (if given). The sum of the quotients gives the R value:

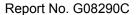
$$R = \sum_{i}^{n} \left( c_{i} / NIK_{I} + ... + c_{n} / NIK_{n} \right)$$

In parallel, all results were summed up for the substances without published NIK value, but in the interval between n-C<sub>6</sub> and n-C<sub>16</sub>, when giving more than 5  $\mu$ g/m<sup>3</sup>.

### 1.3.4 Testing of Aldehydes after 28 Days

The presence of aldehydes was tested by drawing air samples from the chamber outlet through DNPHcoated silicagel tubes. Analysis was done by solvent desorption, HPLC and UV-/diode array detection (ISO 16000-3, internal methods no.: 9812 / 8400).

The absence of formaldehyde was stated if the specific wavelength UV detector response was lacking at the specific retention time in the chromatogram. Otherwise it was checked whether the detection limit was exceeded. In this case the identity was finally checked by comparing full scan sample UV spectra with full scan standard UV spectra.







#### 1.3.5 Deviations from the Test Method

No calibrations standards have been available for the measured individual substances with NIK value but with identification categories 2 or 3. Consequently these substances were not quantified with their relative response factor, but instead as toluene equivalent.

No other deviations.

### 1.3.6 Quality assurance

Before loading the chamber a blank check of the empty chamber was performed and compliance with back-ground concentrations in accordance with ISO 16000-9 was determined. Sampling at the chamber outlet and subsequent analysis was realised as double determination. For monitoring any breakthrough or overloading of the tubes, two Tenax TA tubes were used in series (or two adsorption areas for silicagel tubes).

In each sequence stability of GC system was checked by a general function test of device and column, and by use of control charts for monitoring mean values and standard deviations for individual VOC. Reproducibility of the method was monitored for two selected VOC per sequence.

#### 1.3.7 Accreditation

The testing methods described above have been accredited (EN ISO/IEC 17025:2005) by DANAK (no. 522). But some parameters are not yet covered by that accreditation. At present the accreditation does not cover the parameters marked with a note \*. But the analysis was done for these parameters at the same level of quality as for the accredited parameters.

## 1.4 Uncertainty of the test method

The relative standard deviation of the test method is amounted to 22% (RSD). The expanded uncertainty  $U_m$  is 45% and equals 2 x RSD%, see also www.eurofins.dk, search: Uncertainty.

eurofins



# 2 Results

# 2.1 Emissions Test after 3 Days

BASWAphon Fine	CAS No.	Retention time min	ID- Cat.	After 3 days	Criteria e.g. NIK	R 3 days (c / NIK)	Emission rate	Toluene equivalent
		111111		µg/m³	μg/m³	(C / NIK)	μg/(m <sup>2</sup> *h)	μg/m <sup>3</sup>
TVOC (AgBB/DIBt) (C <sub>6</sub> -C <sub>16</sub> )				170	10.000	ı	220	170
Substances with NIK value								
1,2-Propandiol (Propylenglycol, Trimethylenglycol)	57-55-6	2.87	2	24	2500	0.0097	30	24
2-Methyl-3(2H)-isothiazolone *	2682-20-4	10.53	2	10	100	0.10	13	10
Diethylenglycolmono-n- butylether	112-34-5	11.15	2	27	670	0.040	34	27
Total R for VOC with NIK				-	-	0.15	-	-
Substances without NIK value								
2-Butoxyethoxyethoxyethanol (Triethylene glykol butyl ether)	143-22-6	14.00	2	110	-	-	140	110
Total VOC without NIK value				110	-	ı	140	110
Total VVOC (< n-C <sub>6</sub> )				< 5	-	-	< 7	< 5
Single VVOC Substances:								
n.d.	-	-	-	< 5	1	ı	< 7	< 5
Total SVOC (> n-C <sub>16</sub> )				< 5	-	-	< 7	< 5
Single SVOC Substances:								
n.d.	-	-	-	< 5		-	< 7	< 5
Total Carcinogens				< 1	10	-	< 2	< 1
n.d.	-	-	-	< 1	-	-	< 2	< 1

n.d. Not detected

<sup>&</sup>lt; Means less than

<sup>\*</sup> Not a part of our accreditation. See 1.3.7 Accreditation

🕃 eurofins





#### **Emissions Test after 28 Days** 2.2

BASWAphon Fine	CAS No.	Retention time min	ID- Cat.	After 28 days µg/m³	Criteria e.g. NIK µg/m³	R 28 days (c / NIK)	Emission rate µg/(m²*h)	Toluene equivalent µg/m³	
TVOC (AgBB/DIBt) (C <sub>6</sub> -C <sub>16</sub> )				150	1.000	-	180	150	
Substances with NIK value 1,2-Propandiol (Propylenglycol, Trimethylenglycol) Diethylenglycolmono-n- butylether	57-55-6 112-34-5	3.40 11.88	2	10 11	2500 670	0.0040	13 14	10 11	
Total R for VOC with NIK				-	1	0.020	-	-	
Substances without NIK value  2-Butoxyethoxyethoxyethanol (Triethylene glykol butyl ether)	143-22-6	14.75	2	130	-	-	160	130	
Total VOC without NIK value				130	100	-	160	130	
Total VVOC (< n-C <sub>6</sub> )				< 5	-	-	< 7	< 5	
Single VVOC Substances: n.d.	-	-	-	< 5	-	-	< 7	< 5	
Total SVOC (> n-C <sub>16</sub> )				< 5	100	-	< 7	< 5	
Single SVOC Substances:									
n.d.	-	-	-	< 5	-	-	< 7	< 5	
Total Carcinogens				< 1	1	-	< 2	< 1	
n.d.	-	-	-	< 1	-	-	< 2	< 1	
Volatile Aldehydes C₁-C₆ measured with DNPH-Method ( see 1.3.4)									
Formaldehyde	50-00-0	-	-	< 3	120	-	< 4	-	
Acetaldehyde	75-07-0	-	-	< 3	-	-	< 4	-	
C <sub>3</sub> – C <sub>6</sub> Aldehydes	-	-	-	< 3	-	-	< 4	-	

n.d. Not detected

## Categories of identity:

- definitely identified, specifically calibrated
- identified by comparison with a mass spectrum obtained from a library, identity supported by other in-2 = formation, calibrated as toluene equivalent
- 3 = identified by comparison with a mass spectrum obtained from a library, calibrated as toluene equivalent
- 4 = not identified, calibrated as toluene equivalent

The results are only valid for the tested sample(s).

Means less than

Not a part of our accreditation. See 1.3.7 Accreditation.

<sup>(&</sup>lt; 5) No calculation of R-value, because chamber concentration was < 5 μg/m<sup>3</sup>





#### Interpretation of the Results 3

The results of BASWAphon Fine can be summarised as follows:

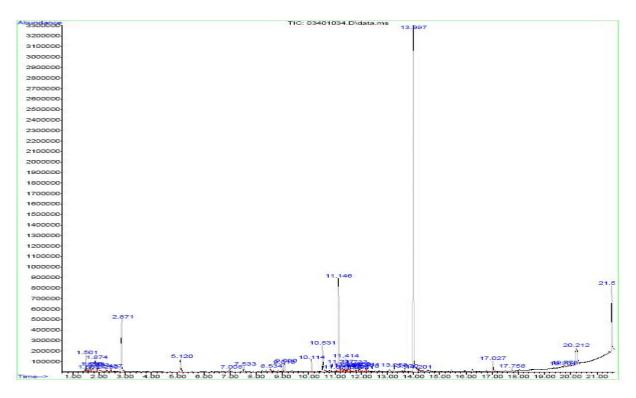
- No carcinogens could be detected after 3 and after 28 days.
- The Total VOC ("TVOC") after 3 days was below the classification threshold of 10 mg/m3.
- The Total VOC ("TVOC") after 28 days was below the classification threshold of 1.0 mg/m3.
- The Total SVOC after 28 days was **below** the classification threshold of 0.1 mg/m<sup>3</sup>.
- The classification value R for the VOC substances with more than 5 µg/m³ after 28 days was **below** the classification threshold of 1.
- The Total VOC without assigned NIK value after 28 days was below the classification threshold of 0.1
- The formaldehyde emission after 28 days was **below** the classification threshold of 120 μg/m³.

The tested product BASWAphon Fine complies with the requirements of DIBt (October 2008) and AgBB (May 2010) for use in the indoor environment.

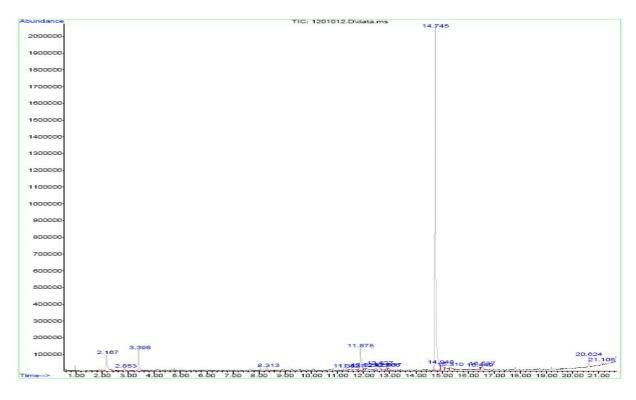




### Appendix 1: Chromatogram VOC after 3 days



Appendix 2: Chromatogram VOC after 28 days



Please consider the different scales.

The results are only valid for the tested sample(s).

This report may only be copied or reprinted in its entity, parts of it only with a written acceptance by Eurofins Product Testing A/S.